# SPECTR**Alert** SP2 Series Wall Speaker/Strobes



Mounted with BBS-SP2R

## **Models Available**

Red White		SP2R241575
SP2R2415	SP2W2415	
SP2R241575	SP2W241575	9.111111111111
SP2R2430	SP2W2430	
SP2R2475	SP2W2475	
SP2R24110	SP2W24110	
Annonany Book E		

#### Accessory Back Box Skirt

Red	White				
BBS-SP2R	BBS-SP2W				

#### **Product Overview**

# Combines SpectrAlert<sup>™</sup> strobe and speaker technology

Low current draw Fidelity sound quality

# Sync•Circuit<sup>™</sup> module available for synchronizing strobe

24 volt models available with 15, 15/75, 30, 75, and 110 candela strobes

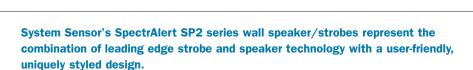
**25.0 and 70.7 volt speaker with four field-selectable power taps** 

Field reversible strobe for left- or rightmounting

Fits standard 4"x4"x2%" back box without an extension ring

Optional surface-mount back box skirt available

#### **Engineering Specifications**



**Technology.** SpectrAlert SP2 wall speaker/strobes combine the low current draw of the original SpectrAlert strobes, with the fidelity sound quality of the SpectrAlert SP200 series evacuation speaker.

**Installation.** The SpectrAlert SP2 series includes several features to simplify installation. With a field-reversible strobe, the SP2 wall speaker/strobes may be either leftor right-mounted to avoid potential obstructions. In addition, the unit may be secured to a  $4''x4''x2'_{8}''$  back box, without the need for an extension ring. An optional back box skirt is available for surface-mount applications.

**Flexibility.** Like all SpectrAlert products, the SpectrAlert SP2 wall speaker/strobes feature the flexibility to meet a wide variety of applications. The 24 volt strobe is available in five different candelas, while the speaker offers field-selectable 25.0/70.7 voltage and <sup>1</sup>/<sub>4</sub>, <sup>1</sup>/<sub>2</sub>, 1, and 2 watt power taps.

**Aesthetics.** Product appearance is important to most building owners. Therefore, SpectrAlert SP2 wall speaker/strobes incorporate similar aesthetic curves and features of SpectrAlert horns and strobes, for a more appealing look.



Speaker/strobe shall be a System Sensor Model \_\_\_\_\_\_ listed to UL1480 and UL 1971 and be approved for fire protective signaling systems. Speaker shall be capable of operating at 25.0 or 70.7 nominal Vrms, and shall have a frequency range of 400 to 4000 Hz. Speaker shall have power taps which are selected by shunts. The strobe shall comply with the Americans with Disabilities Act requirements for visible signaling appliances, flashing at 1 Hz over the strobe's entire operating voltage range. The strobe light shall consist of a xenon flash tube and associated lens/reflector system.

### **General Specifications**

Dimensions 4<sup>7</sup>/<sub>8</sub>"x 8<sup>1</sup>/<sub>4</sub>"x 2<sup>1</sup>/<sub>4</sub>"

#### **Strobe Specifications**

Strobe Operating Voltage 24 VDC and FWR unfiltered

Input Terminals 12 to 18 AWG

#### **Speaker Specifications**

Input Voltage 25.0 or 70.7 Vrms (nominal)

Input Terminals 12 to 18 AWG Mounting 4"x4"x2%" back box

Operating Voltage Range\* 24V, 20–30 V

Operating Voltage Range w/ Sync-Circuit Module\* 24V, 21–30 V

### Frequency Range

400–4000 Hz The SP2 Series is UL listed from 400 to 4000Hz but will provide an output from 100 to 10,000Hz.

# Indoor Operating Temperature 32° to 120° F (0° to 49° C)

 These products should be operated within their rated voltage range.
UL does however, test functional integrity to -20% and +10% of manufacturer's stated ranges.

## Power Taps ¼, ½, 1 and 2 watts

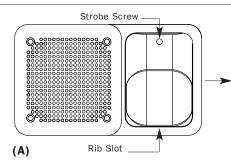
U.S. Patent No.

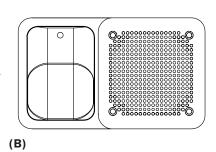
6,049,446

	2 Watts	1 Watt	½ Watt	¼ Watt		
Sound Output (UL Reverberant @ 10ft.)	84	81	78	75		
Sound Output (UL Anechoic @ 10ft.)	87	84	81	78		

#### **Reversible Strobe Feature**

Removing the strobe screw and lifting the strobe assembly (A), out of the rib slot allows the strobe to be rotated 180° and remounted to the base resulting in a left-mounted strobe configuration (B).





#### **Ordering Information/Current Draw**

				Current (mA)					
	Model No.	Model No.		Avg @ 24 V		Peak @ 24 V		In Rush @ 24 V	
Description	Red	White	Candela	DC	FWR	DC	FWR	DC	FWR
Wall Speaker/Strobe	SP2R2415	SP2W2415	15	43	60	135	208	116	152
	SP2R241575	SP2W241575	15/75	49	64	150	207	116	164
	SP2R2430	SP2W2430	30	67	82	183	219	116	152
	SP2R2475	SP2W2475	75	123	159	340	460	230	280
	SP2R24110	SP2W24110	110	140	191	450	570	220	290
Surface-mount back box skirt	BBS-SP2R	BBS-SP2W	-	-		_		_	-

#### System Sensor Sales and Service

System Sensor Headquarters 3825 Ohio Avenue St. Charles, IL 60174 Ph: 800/SENSOR2 Fx: 630/377-6495 Documents-on-Demand 800/736-7672 x3 www.systemsensor.com

Ph: 905.812.0767 Fx: 905.812.0771 **System Sensor Europe** Ph: 44.1403.276500 Fx: 44.1403.276501

System Sensor Canada

**System Sensor in China** Ph: 86.29.524.6253 Fx: 86.29.524.6259

**System Sensor in Singapore** Ph: 65.6273.2230 Fx: 65.6273.2610 **System Sensor – Far East** Ph: 85.22.191.9003 Fx: 85.22.736.6580

**System Sensor – Australia** Ph: 613.54.281.142 Fx: 613.54.281.172 **System Sensor – India** Ph: 91.124.637.1770 x.2700 Fx: 91.124.637.3118

 $\ensuremath{\mathbb{O}}$  2002 System Sensor. The company reserves the right to change product specifications without notice.